


EXC-W30EBL Multi-pixel LED Wall Washer



Application Environment: Indoor Outdoor

Description

EXC-W30EBL full color series consists of strip-shaped small-power wall washer lights with high-strength aluminum alloy housing specially designed by EXC for outdoor landscape lighting. It could be used for illumination in specific areas or landscape wash lighting, applicable on building facades, bridges, stages, etc. There are many options for lamp length specifications available.

Features

- Professional comb convection heat dissipation design
- Unique waterproof and breathable design
- Low thermal resistance path heat dissipation design
- Outdoor lightning protection and electrostatic discharge (ESD) protection design
- Projection distance: 0.5-1m

Basic Specifications		
Color Range	W(2700K-6500K),RGB,RGB+W,RGBW	
Light Source	36/48pcs LEDs	
Working Voltage	DC 24V	
Max. Power Consumption	10W/12W	
Control	DMX512	
Segment	1/4/8	
Grey Scale	8bit, 16bit	
Source Life	50,000 h	
RDM	Optional	
LED chip Brand	Optional(Cree, OSRAM, Lumileds, Epistar, etc)	
Housing	High Strength Aluminum	
Cover	Tempered glass	
Weight	0.94KG	
Working Temperature	-40°C to 60°C	

Http://www.exc-led.com

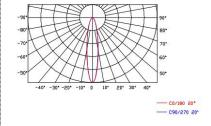


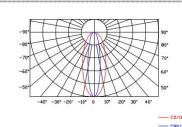
Storage Temperature	-40°C to 70°C
Protection Rating	IP66
Efficiency flux	≥70LM/W(White),≥45LM/W(RGBW),≥30LM/W(RGB)
Beam Angle	25*45°

Linkt Internative Distribution	
Signal Cable	EXC-LED outdoor special cable
Slave Controller	EXC-2905T1
Host Controller	EXC-5200

Light Intensity Distribution

Light Intensity Chart





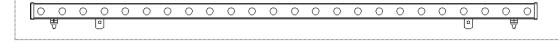
Physical Dimension







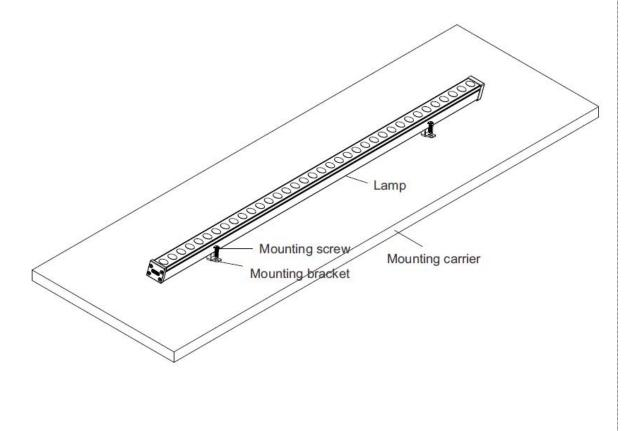
Unit:mm





Installation Diagram

Use M4 expansion screws to fix the mounting seat to the required position as shown in the figure. The specific spacing shall be based on the length of lights.

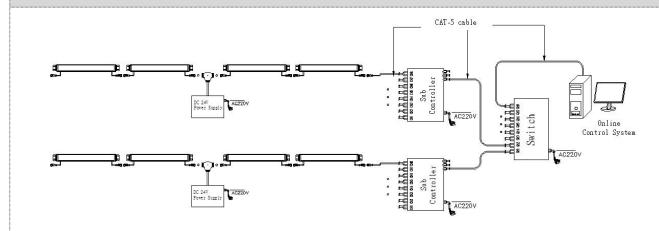




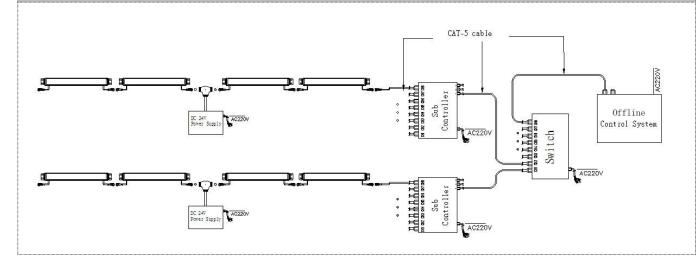
System connection diagram:

- 1, Host controller should connect with slave controller. Working voltage for controllers are AC220V.
- 2,On-line main controller should connect with slave controller, on-line main controller and sub controller working voltage are AC220V.
- 3,Each sub-controller with 8 ports, with each port 512 pixels, supporting data converter, supports 100 meters ultra-long haul transmission.
- 4,The CAT-5 e. cable distance should be within 100 meters between host controller and slave controller, between slave controllers and switch, etc.

Online Controlling System Diagram



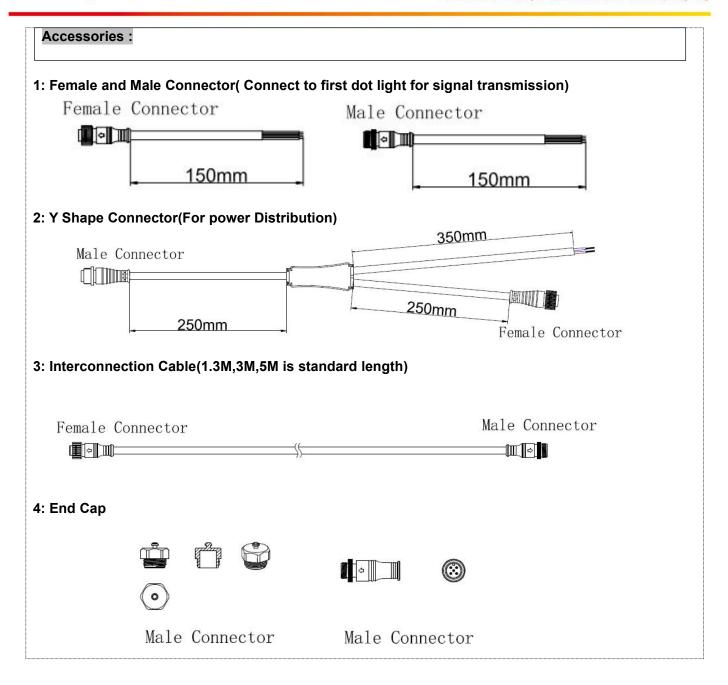
Offline Controlling System Diagram



E-mail: exc@exc-led.com







E-mail: exc@exc-led.com