EXC-W30CBL Multi-pixel LED Wall Washer



Application Environment: Indoor Outdoor

Description

EXC-W30CBL white color series are high power outdoor landscape LED wall washer with low strength aluminum alloy housing by EXC-LED. EXC-W30CBL can be used for accent lighting or flood lighting, such as building facade, bridge, stage, etc. customized lighting fixture length available.

Features

- Only 30mm width, very compact design
- Patented comb-like convection design ensure better heat dissipation
- Low thermal resistance path heat dissipation design
- Design of unique waterproof and ventilation
- Outdoor lighting protection and electrostatic discharge (ESD) protection design
- Projection distance: 1-1.5m

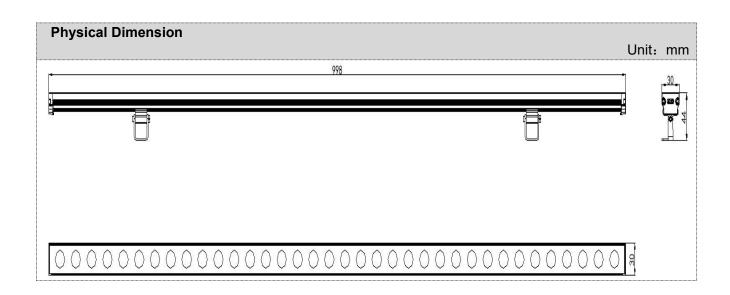
Basic Specifications		
Color Range	W(2200K-6500K)	
Light Source	36 pcs LEDs	
Working Voltage	DC 24V	
Max. Power Consumption	12W	
Control	ON/OFF	
Segment	1	
Grey Scale	/	
Source Life	50,000 h	
RDM	Optional	
LED chip Brand	Optional(Cree, OSRAM, Lumileds, Epistar, etc)	
Housing	High Strength Aluminum	
Cover	Tempered glass	
Weight	0.75KG	

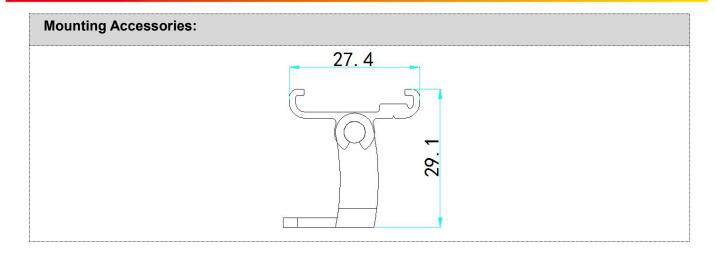


Focus on LED Pixel Light, Specialized in LED Landscape Lighting.

Working Temperature	-40°C to 60°C
Storage Temperature	-40°C to 70°C
Protection Rating	IP66
Light Intensity	840LM
Beam Angle	20°

Host Controller	EXC-5200
Slave Controller	EXC-2905T1
Signal Cable	EXC-LED outdoor special cable
Light Intensity Distribution	1
Light Intensity Chart	-90 -60 -30 -30 -30 -30 -30 -30 -30 -30 -30 -3



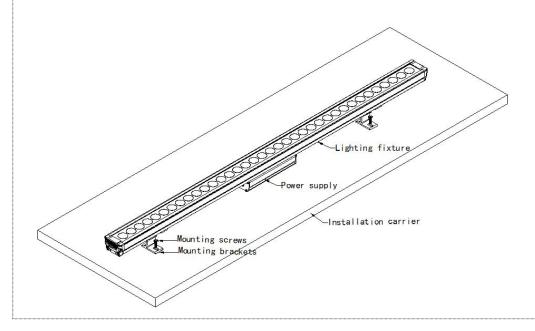


Installation Diagram



Step 1: Use M6 expansion screw and fix the mounting seat to the required position as shown. And specific spacing according to lamp length requirements.

Step2: Fix the screws.



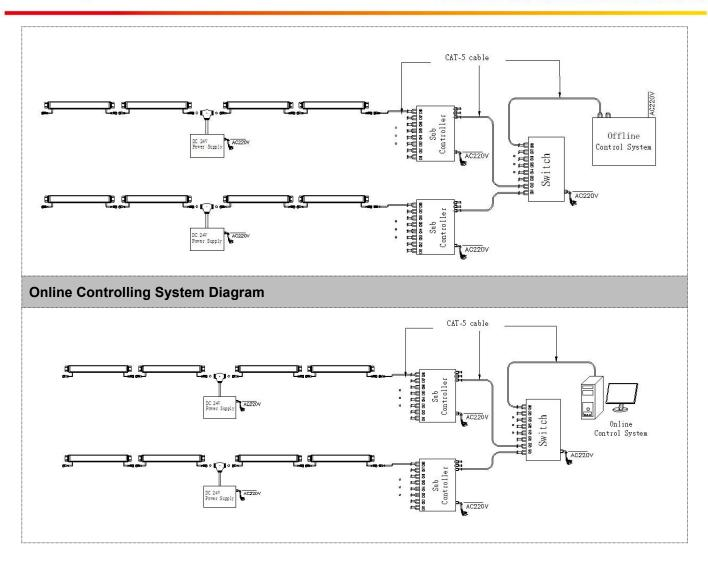
System connection diagram:

- 1. Host controller should connect with slave controller. Working voltage for controllers are AC220V.
- 2. On-line main controller should connect with slave controller, on-line main controller and sub controller working voltage are AC220V.
- 3. each sub-controller with 8 ports, with each port 512 pixels, supporting data converter, supports 100 meters ultra-long haul transmission.
- 4. The CAT-5 e. cable distance should be within 100 meters between host controller and slave controller, between slave controllers and switch, etc.

Offline Controlling System Diagram

E-mail: exc@exc-led.com





E-mail: exc@exc-led.com



