

# EXC-W24B Multi-pixel LED Wall Washer



Application Environment: Indoor
Outdoor

#### **Description**

**EXC-W24B full color series** consists of strip-shaped small-power wall washer lights with high-strength aluminum alloy housing specially designed by EXC for outdoor landscape lighting. It could be used for illumination in specific areas or landscape wash lighting, applicable on building facades, bridges, stages, etc. There are many options for lamp length specifications available.

#### **Features**

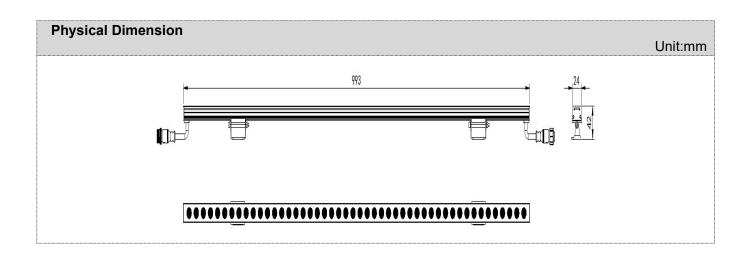
- Professional comb convection heat dissipation design
- Unique waterproof and breathable design
- Low thermal resistance path heat dissipation design
- Outdoor lightning protection and electrostatic discharge (ESD) protection design
- Projection distance: 1-2m

Basic Specifications	
Color Range	W(2700K-6500K),RGB,RGB+W,RGBW
Light Source	48pcs LEDs
Working Voltage	DC 24V
Max. Power Consumption	12W
Control	DMX512
Segment	1/4/8
Grey Scale	8bit, 16bit
Source Life	50,000 h
RDM	Optional
LED chip Brand	Optional(Cree, OSRAM, Lumileds, Epistar, etc)
Housing	High Strength Aluminum
Cover	PC
Weight	1.65KG



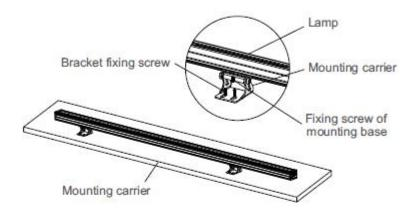
Working Temperature	-40°C to 60°C
Storage Temperature	-40°C to 70°C
Protection Rating	IP66
Efficiency flux	≥70LM/W(White),≥45LM/W(RGBW),≥30LM/W(RGB)
Beam Angle	15*45°/30°

Host Controller	EXC-5200
Slave Controller	EXC-2905T1
Signal Cable	EXC-LED outdoor special cable
Light Intensity Distributio	n
Light Intensity Chart	-90 90 90 60 单位/cd C0/180 45° C90/270 15°

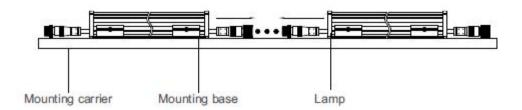


## **Installation Diagram**

 Use ST4 self-tapping screws to fix the mounting seat to the position of the mounting carrier as shown in the figure, with the specific spacing to be required by the lamp length.



2. Finally, connect the male and female connectors of the waterproof joint line through threads as shown in the figure, and secure the installation.

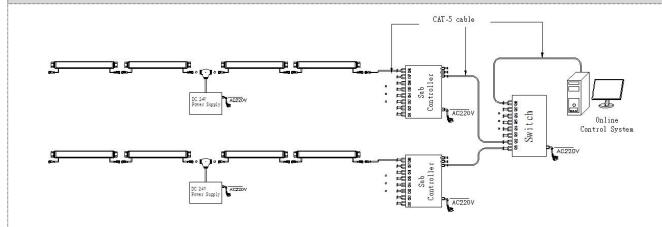




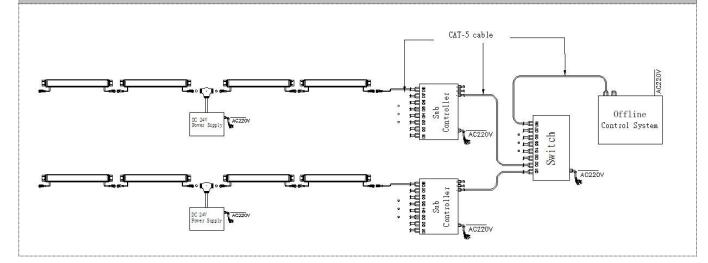
#### System connection diagram:

- 1,Host controller should connect with slave controller. Working voltage for controllers are AC220V.
- 2,On-line main controller should connect with slave controller, on-line main controller and sub controller working voltage are AC220V.
- 3,Each sub-controller with 8 ports, with each port 512 pixels, supporting data converter, supports 100 meters ultra-long haul transmission.
- 4,The CAT-5 e. cable distance should be within 100 meters between host controller and slave controller, between slave controllers and switch, etc.

### **Online Controlling System Diagram**



### Offline Controlling System Diagram




E-mail: exc@exc-led.com

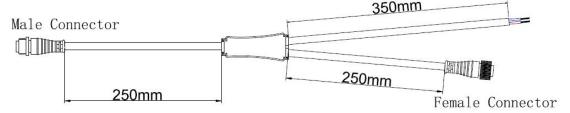


#### Accessories:

## 1: Female and Male Connector( Connect to first dot light for signal transmission)



## 2: Y Shape Connector(For power Distribution)



### 3: Interconnection Cable(1.3M,3M,5M is standard length)



## 4: End Cap

